SCOTCH PLAINS RESCUE SQUAD from Garden State Parkway

Getting to the Scotch Plains Rescue Squad building can be quite a challenge, mostly because the folks in that area don't believe in marking the street names on many of the roads outside the main part of town!

So I have recorded my instructions, perhaps it will help some others find the place more easily. 1916 Bartle Ave, Scotch Plains, NJ

36 Long M 39 78 46 Stony His Vew Providence Rd Watchung 8 Valey Pd 43 DSD.BCE 663 634 ainfield Ave anwood Ave 9 Scotch Hills Country Club Uhiod 527 🖲 Scotch Plains 🖗 10 VINe. 655 AVA North Ave 620 Midway Ake JOX South Ave Water, 606 610

From the Garden State Parkway, take the INTERSTATE 78 West to exit 41

You will exit to the right and curl around and come to a cross street;

Make a Right at the cross street and go down a hill to a T intersection;

Make a Right at the T intersection and go down another steep hill;

You will come to a traffic light at a major intersection with VALLEY ROAD;

Continue forward across Valley Road intersection and you will be on BONNIE BURN ROAD (Rte. 641-S);

Go down another long steep winding hill (!);

At the bottom of the hill is a traffic light and intersection with PARK AVENUE;



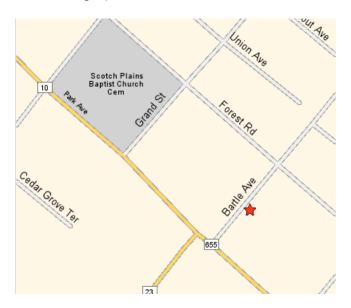
Go Right on Park Avenue, and continue over Route 22;

Stay in the Right lane, but don't go into the shopping center driveway; come to a "sort of a T" intersection at stop sign;

Make a Right at the T

and pass thru traffic light at MOUNTAIN AVENUE (cross street);

Go past GRAND STREET on the left, then FRONT STREET on the right and a short ways further the NEXT LEFT is Bartle Avenue (opposite public park area on right).



The Rescue Squad building is just a short ways in from Park Avenue, on the right.

There is a driveway on the right just before the Rescue Squad Building (alongside the building)

DO NOT PARK IN THE AREA NEXT TO THE BUILDING – continue to the main parking area

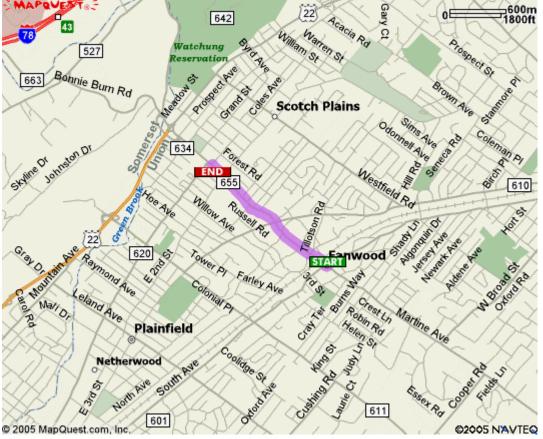
(if you park next to the building, reserved for the ambulance crews, you will be TOWED AWAY)

Walk from the parking lot area back toward Bartle Avenue and the front of the building; use the entrance door at the near front corner of the building, and go upstairs to the meeting area.

====== NJ Transit railroad travel ========

You could also come to the meeting via NJ Transit from NYC or anywhere in New Jersey (almost!) The nearest station is on the Raritan Valley Line.

You would come to the FANWOOD NJ railroad station. From there, it is about one mile to the Rescue Squad building – easily walk-able on a nice day, or make some arrangement with us ahead of time and someone could give you a ride.



[last revised: 2005-07-11 at 18:55]

Raritan Vallev

with service to **HIGH BRIDGE** RARITAN SOMERVILLE **PLAINFIELD** WESTFIELD NEWARK

and intermediate points

Connecting service at Newark to Penn Station New York

Weekend service to Hoboken

Connecting PATH and Ferry service to Jersey City and New York



2

Ζ

>

ш.

2

0/

 \mathbf{M}

-

0

ц.

0

S

B

4

C

NOTICE!

New Fares

June 1, 2

starting

www.nitransit.com



Important Changes what's new for riders

Minor adjustments have been made to several trains. Review the timetable for details.

New fares take effect June 1. We have expanded morning off-peak travel and increased travel flexibility by offering customers Newark Light Rail connections between Newark Broad Street and Newark Penn stations only with a single train ticket. In addition, the Newark Airport Rail Station access fee will no longer be charged for child fares. See the timetable for details.

Contact Us we're here to help

N1 TRANSIT Information 800 772 2222 Text Telephone (TT) 800 772 2287 Schedule and fare information 6am to 12am Complaints, commendations and suggestions 8am to 5pm

N1 TRANSIT Police 800 242 0236 Out of State 973 378 6565

Security Hot Line 888 TIPS NJT Report suspicious activities or packages

Lost Articles

Need to visit us in person? Customer Service offices are ocated at major terminals in N] and NY. For detailed hours and locations, please go to our website.

to make a connection?	
	718 217 5477
	800 USA RAIL
	800 53 FERRY
	800 234 PATH
in	888 EWR INFO

Take transit door to door. Community shuttles are available at the following train stations 908 245 066 Roselle Park Somerville (Somerset County) 908 704 1011 Hoboken 201 420 5614

www.njtransit.com

N KNOW BEFORE YOU GO

Personal Items Keep aisle ways clear of obstructions at all times. Store larger items in the overhead racks or under the seats.

Pets Only service animals accompanying customers with disabilities or their trainers, police dogs and small pets in carry-on travel cages are allowed on-board NJ TRANSIT trains.

Smoking Smoking is not allowed on any trains, in any stations, or on any platforms.

Electronic Devices and Cell Phones Listen or speak at a volume that does not disturb other passengers.

Bicycles and In-Line Skates You can bring collapsible bicycles on all trains at all times. Standard frame bicycles are permitted in accessible cars only except aboard weekday peak period trains or on major holidays. NI TRANSIT conductors may use their judgment, based on crowding and capacity, to make exceptions. Note that a customer with a disability is given priority over a customer with a bicycle. Bicycle storage is available at most stations. While bicycle racks are free, please call 973-491-7587 for locker rental information. You can carry in-line skates (rollerblades), but you can't wear them on-board trains.

WE'RE ACCESSIBLE **AT MANY STATIONS**

Stations with the above symbol are accessible to customers using mobility assist devices. For assistance on or off the train, please inform the train crew. Customers traveling from Hoboken, please arrive 15 minutes before your scheduled train departure and notify an NJ TRANSIT representative for assistance.

SAFETY FIRST

Boarding or Detraining Watch the gap between the platform and train. In rain or snow, use extra caution. Always stand behind the safety line while waiting for your train. Never get on or off a moving train.

Crossing Tracks Permitted only at designated locations. Never go around the lowered gates at a grade crossing.

Please Stay Alert Many of our trains arrive noiselessly. Don't go near overhead electrified lines.

In An Emergency Listen for announcements. In case of smoke or fire, go to an adjoining car and evacuate through the nearest exit as instructed.

Purchasing Tickets tickets your way

ON-BOARD TRAINS

Train personnel can accept cash only (no bills over \$20). A \$5 surcharge is applied if ticket vending machines (TVMs) were available or ticket offices were open at the time of boarding.



AT TICKET OFFICES/TVMS

Purchase your ticket before boarding trains when a ticket agent and/or a TVM is available. TVMs accept credit cards, debit cards and cash (no bills over \$20). If you have a personal check or Transit Benefits, please go to a ticket agent or a major terminal. NJ TRANSIT 10-trip tickets and student monthly passes are not available from TVMs. PATH 11-, 20- and 40-trip QuickCards are available from all TVMs.

ONLINE

Quik-Tik is the easy way to buy your monthly pass. Quik-Tik accepts major credit cards and Transit Benefits. To apply, visit our website at www.njtransit.com. Customers without web access can call 1-866-QUIK TIK for an application.

ALSO KEEP IN MIND

Extending Your Journey If you extend your trip, you must pay the one-way fare between the destination on your ticket/pass and your final destination.

Changing Your Terminal A flat fee of \$3.25 will be charged on-board trains when you present a ticket/pass printed with Newark Penn Station or Hoboken Terminal for travel to New York or to/via Secaucus.

Traveling to Newark Liberty International Airport Monthly rail passes and one-way tickets with the airport

as the destination include an access fee of \$5.50 and are encoded to allow passage through the fare gates at the station. Please be sure to retain your ticket for passage through the fare gates. Other tickets/passes (including tickets purchased on-board trains) require that you purchase an additional ticket at the airport station TVMs for fare gate passage. Children 11 and under are not required to pay the access fee.

Commuter Tax Benefit Programs Make commuting easy on your wallet by saving up to \$105 per month and \$400 per year. Employers save too. Call 973-491-7600.

TRAVEL FLEXIBILITY

You can use your NJ TRANSIT rail pass on light rail or bus! Rail passes are imprinted with a **bus-zone** number. You can use that rail pass for any light rail trip, or for bus trips up to the number of zones indicated on the pass simply by presenting it to the bus operator or light rail fare enforcement officer. Because our lowest priced monthly rail passes cost less than a bus or light rail monthly pass, they are not eligible. Rail tickets purchased for transfer between the Hoboken and Newark division rail lines "via Secaucus" will be valid for use on the Newark Light Rail at no additional cost for connections between Newark Broad Street and Newark Penn stations only, with a single ticket. Rail one-way, ORT and 10-trip tickets are not valid on other light rail or bus.

Weekly Passes Unlimited trips from 12:01 a.m. Saturday to 6:00 a.m. on the following Saturday. 10-Trip Tickets Ten one-way trips.

how much depends on how frequently & how far

			N	ew Yo	ork		Newark/Hoboken							
ZONES	STATIONS	one-way	one-way reduced	off-peak roundtrip	weekly	monthly	one-way		off-peak roundtrip	weekly	monthly			
5	Union	\$5.50	\$2.50	\$9.25	\$47.50	\$154.00	\$2.25	\$1.00	\$3.50	\$18.50	\$60.00			
6	Roselle Park	5.75	2.75	9.75	50.50	166.00	2.50	1.00	4.25	22.00	71.00			
7	Cranford	6.50	3.00	11.25	56.50	186.00	3.25	1.50	5.75	28.50	93.00			
8	Garwood	7.00	3.25	12.25	60.50	198.00	3.75	1.50	6.25	32.00	106.00			
	Westfield													
9	Fanwood	7.50	3.50	13.00	66.00	218.00	4.25	1.75	7.75	38.00	125.00			
10	Netherwood	8.00	3.50	13.75	68.50	227.00	4.75	2.00	8.25	40.50	134.00			
11	Plainfield	8.75	3.75	15.00	74.50	246.00	5.50	2.50	9.25	47.50	154.00			
12	Dunellen	9.25	4.00	15.75	78.50	259.00	6.00	2.75	10.25	50.50	166.00			
14	Bound Brook	10.50	4.75	17.75	88.00	289.00	7.25	3.25	12.25	60.50	198.00			
15	Bridgewater	11.00	5.00	18.75	93.50	309.00	7.75	3.50	13.25	66.00	218.00			
17	Somerville	11.50	5.25	19.75	99.00	326.00	8.25	3.75	14.25	71.00	233.00			
	Raritan													
18	North Branch	11.75	5.25	20.00	101.00	331.00	8.50	3.75	14.50	72.50	239.00			
19	White House	11.75	5.25	20.00	101.00	331.00	8.50	3.75	14.50	72.50	239.00			
20	Lebanon	12.00	5.50	20.50	103.50	340.00	8.75	3.75	15.00	74.50	246.00			
	Annandale													
21	High Bridge	12.00	5.50	20.50	103.50	340.00	8.75	3.75	15.00	74.50	246.00			
buy b	efore you board		buy b	efore yo	ou boar	d		buy be	fore you	ı board				

FARE OPTIONS saving you time and money

We want to make your travel convenient and economical, so we offer lots of options:

Monthly Passes Unlimited trips within a calendar month; can be purchased beginning the 20th of the month prior and are valid until noon on the first commuting weekday of the following month.

One-Way Tickets One continuous trip.

Off-Peak Roundtrip Tickets (ORT) One-way travel in the direction indicated on the ticket. Not valid for AM peak travel to/via, or PM peak travel from/via New York, Secaucus, Newark or Hoboken.

One-Way Reduced Tickets One-way travel valid for senior citizens, passengers with disabilities, and children. Senior Citizens (62 and Older) and Passengers with Disabilities can travel on-board NJ TRANSIT at a reduced fare of half the regular one-way fare or less at all times. Seniors may be asked to present valid ID (any ID or document with printed date-of-birth and issued by a government, social service or mass transportation agency). Also valid: the MTA Reduced Fare Card; PA Senior Citizen Transit ID or PACE Card; PATH Senior Fare Card; or Medicare Card. Passengers with disabilities must present an N] TRANSIT Reduced Fare ID or Medicare Card. Call 973-378-6401 for more information.

Children's Fares Small kids, small fares: ages 5-11 save at least 50% on regular one-way fares; 4 and under (up to three children) ride free with a passenger paying any valid fare.

Family SuperSaver Fares Family-friendly NJ TRANSIT allows two children ages 5-11 to ride free with a passenger paying any valid fare from 7pm Friday (or day before a holiday) to 6am Monday (or day after a holiday).

Student Monthly Passes A good reason to stay in school. Ask a ticket agent for details.

Group Rates Travel cheaper together. Call 201-714-2880 for Group Sales.

Making connections easy

Newark Light Rail NI TRANSIT riders can get great connections to Newark Light Rail. Service is convenient and frequent, with easy transfers from train service at Broad Street Station and Newark Penn Station. Service between Newark Broad and Newark Penn stations operates every 10 minutes during the peak period, every 15 minutes during middays and evening, and now every 15 minutes on weekends. Take advantage of stops in downtown Newark at the NJPAC, Atlantic Street, Riverfront Stadium, and Washington Park. From Newark Penn Station, frequent service is available to suburban Newark, Belleville, and Bloomfield. See a Newark Light Rail timetable for details..

Secaucus Junction connects 10 of NJ TRANSIT's 11 commuter rail lines. On the upper level you'll find the Northeast Corridor, North Jersey Coast Line and MidTOWN DIRECT service (on the Morris & Essex and Montclair-Boonton lines) to and from New York. On the lower level are the Main, Bergen County, Port Jervis and Pascack Valley lines. You can transfer between the upper and lower levels using magnetically encoded tickets to pass through fare gates, please be sure to retain your ticket for passage. You can transfer directly between train lines on the same level.

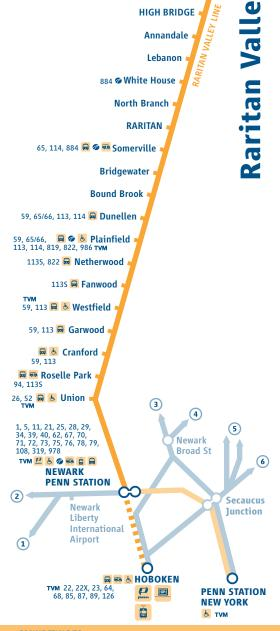
Refunds One-way and off-peak round-trip tickets are not refundable. Weekly and monthly passes and unused/partially used 10-trip tickets should be mailed to the address below. Passes mailed in after they become valid will have two full one-way fares deducted per business day. Ticket agents will issue a full cash refund for wholly unused 10trip tickets purchased with cash. If a TVM malfunctions, it will give you an adjustment receipt. Mail it or present it to a ticket agent. If you paid cash, you'll get cash on the spot. If you don't get a receipt, report the problem to a ticket agent or the Refund Department.

Mail requests to: N] TRANSIT Rail Refund Dept. One Penn Plaza East Newark, N1 07105-2246

N] TRANSIT is not responsible for the inconvenience, expense or damage resulting from lost, stolen or destroyed tickets, errors in timetables, canceled or delayed trains/buses/light rail vehicles, failure to make connections or for shortage of equipment. Connecting times for other service providers are shown for information only. Customers should contact those service providers for exact schedule information, as times may have changed since publication of this timetable.



Station location and parking information can be found at nitransit.com 👃 Accessible Station 🛱 Bus Route 🛤 Community Shuttle 🧯 Light Rail WHEELS Shuttle TVM Ticket Vending Machines



CONNECTING TO:

- 1 NORTH JERSEY COAST LINE to Long Branch and Bay Head
- 2 NORTHEAST CORRIDOR LINE to Trenton
- 3 MORRIS & ESSEX LINES to Hackettstown and Gladstone
- 4 MONTCLAIR-BOONTON to Hackettstown
- 5 MAIN/BERGEN COUNTY LINE to Suffern and Port Jervis
- 6 PASCACK VALLEY LINE to Spring Valley

R0060-5/07

то

OFF-PEAK ROUNDTRIP FARES ARE NOT VALID

MONDAY — FRIDAY (except Holidays) 🛛 🗽 Raritan Valley Line

FROM

	AM		NEW YORK, NE					РМ				LAST TRAIN	A	Μ				PN				FROM NEW YO	ORK, NEWARK (
TRAIN	IS 5404 5406 5	5408 5700 541	12 5414 5416	6 5702 590 0	5422 5704 590	2 5426 5706 54	30 5432 5434	5436 5438 544	5442 5444 57	710 5446 5448	5450 5452 545	54 5456 5458	TRAINS	409 590	1 5701 54	13 5415 54	417 5419 5	6421 5423 542	8525 5423	5705 852 9	5431 5707 54	35 5709 5439	5441 5711	5907 <mark>854</mark>	5445 5713	5449 5451	5715 5455
Departing from													Departing from														
HIGH BRIDGE		5 5 1		6 47	7 13	8 4 6			4	42			NEW YORK	538 61	7 651 7	34 829 9	901 937 1	1037 1137 123	12 37 1 3	232 308	3 48 4 17 4	54 505 516	533 554	603 <mark>60</mark>	626 647	720 747	844 94
Annandale		5 5 5		651	7 17	8 50			4	45			NEWARK PENN STATION	5 58 6 3	34 708 7	53 8 48	9 17 9 57 i	10 56 11 57 12 5	7 <mark>12 57</mark> 1 5	7 252 <mark>32</mark> 8	<mark>8</mark> 405 437 5	10 524 534	5 53 6 11	6 22 6 2	2 643 70(<i>6</i> 740 807	901 100
Lebanon		5 5 9		6 5 5	7 21	8 5 4			4	49			via PATH 🖶 from WTC	530 61	2 642 7	31 8 26 8	3 54 9 32 1	1031 1131 123	1231 13	231 301	342 417 4	47 506 515	535 552	602 60	617 647	7 7 12 7 42	8 32 9 4
White House		604		701	7 27	900			4	54			arrive NEWARK	552 63	4 704 7	53 8 48 9	916 954 1	10 55 11 55 12 5	12 55 1 5	5 2 5 3 3 2 3	<mark>404 439 5</mark>	09 528 537	557 614	624 62	639 709	J 734 804	854 100
North Branch		6 11		7 08	734	907			5	i 01			NEWARK PENN STATION	605 64	6 714 7	59 8 55 9	924 1006 1	11 06 12 06 10	106 20	6 306 <mark>33</mark> 4	413 445 5	17 537 544	603 623	630 63	649 717	/ 746 814	908 101
RARITAN	452 527	600 619 63	34 649 65	7 7 15	731 741	835 914 9	53 10 49 11 49	1249 149 24	338 412 5	09 532 630	726 810 9	52 10 50 11 46		614 65	5 724 8	09 904 9	33 10 15 1	11 15 12 15 1 1	i 115 21	5 315 <mark>L34</mark> 4	L422 L454 L5	26 L5 53	L6 12	1639 <mark>163</mark>	658 726	6 755 823	9 17 10 2
Somerville	455 530	603 622 63	37 652 700	0 718	734 744	838 917 9	56 10 52 11 52	1252 152 25	2 341 415 5	512 535 633	729 813 9	55 10 53 11 49	Roselle Park	61765	i9 727 8	12 907 9	36 1018 1	11 18 12 18 11	118 21	3 18 <mark>L3 48</mark>	3 L4 25 L4 58 L5	30 L5 57	L6 15	l6 43 <mark>l6 4</mark>	<mark>3</mark> 702 729	9 758 826	9 20 10 23
Bridgewater	459 534	607 64	42 7 0	5	7 40	842 921 10	00 10 56 11 56	1256 156 25	6 346 420 5	516 540 637	733 817 9	59 10 57 11 53	Cranford	622 70	4 732 8	17 912 9	941 1023 1	11 23 12 23 1 2	<mark>123</mark> 22	3 23 <mark>13 5</mark> 3	3 L430 L503 L5	35 L6 02	L6 20	16 48 <mark>16 4</mark> /	5 707 734	4 803 831	9 25 10 2
Bound Brook	502 537	610 628	658 708	8	743 749	845 924 10	03 10 59 11 59	1259 159 25	349 423 5	519 543 639	736 820 100	02 11 00 11 56	Garwood	624	734 8	19			2.2	5 325 <mark>L35</mark> 5	L5 05	L6 04		L6 50 L6 50	7 0 9	805 833	10 30
Dunellen	507 543	616 634	704 714	4 729	749 755	850 929 10	09 11 05 12 05	105 205 30	5 355 429 5	25 548 645	741 825 100	07 11 05 12 01	Westfield	627 70	8 737 8	22 9 15 9	944 1026 1	11 26 12 26 1 2	126 22	3 28 <mark>L3 5</mark> 9	3 L434 L509 L5	40 L553 L608	L6 25 L6 39	1654 <mark>165</mark> /	🖡 7 13 7 38	3 808 836	9 29 10 3
Plainfield	513 549	622 65	53 7 20	0 738	8 755 801 82	8 856 935 10	15 11 11 12 11	111 211 31	1 400 434 5	30 553 650	7 47 8 31 10	13 11 11 12 07	Fanwood	631 71	2 7 41 8	26 9 19 9	948 1030 1	1130 1230 13	130 23	2 332 L4 03	3 L4 38 L5 14 L5	44 L6 13	L6 29	16 59 <mark>16 5</mark> /	3 718 747	2 813 840	933 103
Netherwood	516 552	625 65	56 723	3 74	1 804 83	0 859 937 10	17 11 14 12 14	114 214 31	4 4 03 4 36 5	32 556 653	749 833 10	15 11 13 12 09	Netherwood	634 71	5 744 8	29 922 9	951 1033 1	11 33 12 33 1 3	133 23	5 335 L40 7	7 L4 41 L5 17 L5	47 L6 16	L6 32	L7 02 L7 0	2 721 745	5 816 843	936 104
Fanwood	5 19 5 55	628 70	00 72	7 744	4 807 83	2 902 940 10	21 11 18 12 18	1 18 2 18 3 1	3 406 440 5	35 559 656	7 52 8 36 10	18 11 16 12 12	Plainfield	637 72	1 747 8	32 9 25 9	954 1036 1	1136 1236 13	136 23	3 3 38 L4 10	L4 45 L5 20 L5	50 L5 59 L6 19	<mark>L6 35</mark> L6 45	7 08 <mark>L7 0</mark>	5 724 748	3 818 846	939 104
Westfield	523 559	633 647	7 17	742 750	0 802 812 83	7 907 945 10	25 11 24 12 24	124 224 32	4 4 10 4 44 5	40 603 700	756 840 102	23 11 21 12 17	Dunellen	6 42	7538	37 931 10	000 1042 1	11 42 12 42 1 4	2 1 4 2 4	3 43 L4 16	5 L4 50 L5 26 L5	56 L6 05 L6 25	L6 41 L6 51	L7 1/	<mark>)</mark> 730 754	4 824 851	944 104
Garwood	6 0 2	70	04	7 53	3	9 10			413 447 5	43			Bound Brook	6 47	7588	42 936 10	005 1047 1	11 47 12 47 1 4	147 24	349 <mark>1422</mark>	2 L4 56 L5 32 L6	02 L6 11 L6 31	L6 47 L6 57	L7 1/	5 735 759	9 829 856	949 105 [,]
Cranford	527 605	638 651	722 733	3 756	6 817 84	1 913 949 10	29 11 29 12 29	129 229 32	9 416 450 5	46 607 704	800 844 102	27 11 25 12 21	Bridgewater	6 50	800 L8	45 L9 38 L10	0 07 L10 49 L1	11 49 L12 49 L1 4	149 ⊾25	L351 L424	L459 L534 L6	05 L6 15 L6 34	L6 49 L6 59	L7 1/	5 L7 37 L8 01	1 1832 1859	L9 52 L10 5
Roselle Park	532 610	643 7	11 7.3	9 801	1 822 84	6 918 954 10	34 11 34 12 34	134 234 33	4 4 2 2 4 5 5 5	51 613 709	805 849 103	32 11 30 12 26	Somerville	6 55	805 L8	50 L9 43 L10	0 12 L10 54 L1	11 54 L12 54 L1 5	154 L25	6 L3 56 L4 29	L504 L539 L6	10 L6 20 L6 39	L654 L704	L7 2	5 L7 42 L8 OF	6 L837 L904	L9 57 L11 0
Union	536 614	647 71	15 743	2 80	5 825 85	0 922 957 10	38 11 38 12 38	138 238 33	3 425 459 5	54 616 713	809 853 103	35 11 33 12 29	RARITAN	7 01	808 9	04 10 04 10	033 11 14 1	1214 114 21	157 31	3 L3 58 <mark>4 3</mark> 4	512 L542 6	14 L623 645	659 L707	L7 2	5 7 50 L8 0S	9 845 911	L9 59 11 0
NEWARK PENN STATION	548 626	659 707 72	28 741 754	4 803 816	6 822 841 90	1 935 1009 10	55 11 50 12 50	150 250 35	0 440 511 6	06 627 727	823 904 104	46 11 44 12 40	North Branch		L8 14				203	L404	L5 49	L6 29	L7 13	L7 3	1 L8 15	5 I	L1006
via PATH 🌧	556 636	706 716 73	37 751 80	1 809 82	5 829 851 91	1 946 1016 11	15 12 00 1 00	200 256 35	6 4 4 6 5 1 8 6	316 636 736	836 916 10	56 12 00 1 00	White House		L8 20				2 10	L4 11	L5 56	L6 36	L7 20	L7 3	8 L8 22	2 1	L10 13
arrive World Trade Center	618 658	728 738 75	59 813 823	3 831 847	7 851 913 93	3 10 08 10 38 11	39 12 24 1 24	225 318 41	3 508 540 6	38 658 758	858 938 11	18 12 22 1 22	Lebanon		L8 26				2 16	L4 17	L6 02	L6 42	L7 25	L7 4	L8 28	3 1	L10 18
NEWARK PENN STATION	558 633	710 716 74	40 750 80.	2 809 824	4 832 850 91	11 944 1020 11	05 11 58 12 58	158 258 35	7 455 527 6	6 13 6 35 7 37	845 913 10	57 11 56 12 47	Annandale		L8 31				L2 20	L4 21	L6 07	L6 46	L7 30	L7 4	8 L8 32	2 1	L10 23
NEW YORK	616 654	728 736 75	58 812 820	0 832 84	5 854 912 93	2 10 06 10 40 11	26 12 21 1 19	219 320 41	3 516 547 6	36 6 59 7 58	904 934 112	23 12 25 1 13	HIGH BRIDGE		837				2 31	428	6 14	656	7 39	75	9 839	3	1031
1								i i i	i i																		

PEAK HOURS PEAK HOURS

NEWARK/HOBOKEN/NEW YORK

SATURDAY/SUNDAY/HOLIDAYS

	AN							РМ							LAST HO	B L	AST NY TRAIN		AM					PM										LAST TI HOB		
	HOB			нов		10B		нов	Н	10B	но	3	HOB		нов					но	в	нов	;	HOB	1	НОВ		OB	HO	в	HOB			HOB		
	TRAINS 2504	1 5506	5508	2510	5512 2	2514 5	5516	2518 5	520 2	522 55	24 252	6 552	2530	5532	2534	5536	5540		TRAINS 5511	251	3 5515	2517	5519	2521	5523 2	2525 5	527 25	529 55	31 253	3 5535	5 2537	5539	5541	2543 !	5503 <mark>5</mark>	5505
Departing from:																		Departing from:																		
RARITAN	5 1	6 18	7 18	8 18	9 18	10 18	11 18	12 18	1 18	218 3	18 4	18 5	8 6 18	3 7 18	8 18	9 18	11 46	HOBOKEN		8	18	10 1	8	12 18		2 18		4 18	6	18	8 18			11 18		
Somerville	5 2	6 21	7 21	8 2 1	921	10 21	11 21	12 21	1 21	221 3	21 4	21 53	1 6 21	7 21	8 2 1	9 2 1	11 49	NEW YORK	71	14 8	14 91	4 101	4 11 14	12 13	1 14	214	3 15	414 5	514 6	14 71	3 814	914	10 14	11 14	12 42	1 41
Bridgewater	5 2	25 6 25	7 25	8 25	925	10 25	11 25	12 25	1 25	2 2 5 3	25 4	25 53	5 6 25	5 7 25	8 2 5	9 2 5	11 53	NEWARK PENN STATI	I ON 73	32 8	32 93	32 103	32 11 32	12 32	1 32	232	332	4 32	5326	32 73	32 832	932	10 32	11 32	12 59	1 59
Bound Brook	5 2	6 27	7 27	8 27	9 2 7	10 27	11 27	12 27	1 27	2 27 3	27 4	27 5	7 6 27	7 27	8 27	9 2 7	11 56	via PATH 🖶 from WTC	70	00 7	57 85	7 95	7 10 57	11 57	12 57	1 57	257	357 4	157 5	57 65	57 Q	Q	Q	Q	1230	1 30
Dunellen	53	6 33	7 33	833	933	10 33	11 33	1233	1 33	233 3	33 4	33 53	3 633	3 7 3 3	8 3 3	933	12 01	arrive NEWARK	72	22 8	19 91	9 101	9 11 19	12 19	1 19	219	3 19	419 5	519 6	19 71	19 Q	Q	Q	Q	12 52	1 52
Plainfield	53	6 39	7 39	8 3 9	9 3 9	10 39	11 39	12 39	1 39	2 3 9 3	39 4	39 53	9 639	7 39	8 3 9	9 3 9	12 07	NEWARK PENN STATI	ON 73	38 8	38 93	8 103	8 11 38	12 38	1 38	2 38	3 38	438 5	538 6	38 73	88 838	9 3 8	10 38	11 38	105	2 05
Netherwood	54	6 42	7 42	842	942	10 42	11 42	12 42	1 4 2	242 3	42 4	42 54	2 642	2 7 4 2	8 4 2	942	12 09	Union	74	47 8	47 94	7 104	7 11 47	12 47	1 47	2 47	3 47	4 47 5	547 6	47 74	47 847	9 47	10 47	11 47	1 14	214
Fanwood	5.4	5 645	745	845	945	10 4 5	11 45	1245	145	245 3	45 4	45 54	5 649	5 745	845	945	12 12	Roselle Park	7 5	50 8	50 95	0 105	i0 11 50	12 50	150	250	350	450 5	550 6	50 75	60 850	950	10 50	11 50	1 17	2 17
Westfield		50 6 50																Cranford	7 5	55 8	55 95	5 105	5 11 55	12 55	1 55	2 55	3 5 5	4 55 5	555 6	55 75	5 8 5 5	9 5 5	10 55	11 55	122	2 2 2
Cranford		654 <u>654</u>																Westfield	7 5	59 8	59 95	i9 10 5	9 11 59	12 59	1 59	2 59	3 5 9	4 5 9 5	559 6	59 75	59 8 5 9	9 5 9	10 59	11 59	1 27	2 2 5
Roselle Park		59 659										59 5		750	8 5 0	9 5 9		Fanwood	80)3 9	03 100	3 11 0	3 12 03	103	203	303	403	503 6	603 7	03 80	903	10 03	11 03	1203	1 31	2 2 9
Union		03 03 703											3 703	8 803	0.00	10 03		Netherwood	80	06 9	06 100	6 11 0	6 12 06	106	206	306	406	506 6	606 7	06 80	906	10 06	11 06	12 06	134	2 32
NEWARK PENN STATIO		15 715																Plainfield	80	9 9	09 100	9 11 0	9 12 09	109	209	309	409	509 E	609 7	09 80	9 9 0 9	10 0 9	11 09	12 09	136	2 35
	-	10 7 10 30 7 30											_	010	313	1015	100	Dunellen					5 12 15	1 15	2 15	3 15	4 15	515 6	615 7	15 81	15 9 15	10 15		12 15		
arrive World Trade Cer		50 730 52 752	000	000					200				2 0			Q	122	Bound Brook													20 920	10 20				
NEWARK PENN STATI		23 7 21											1 70	1 0.2	0.21	10.21	12.47	Bridgewater						1 2 3							23 923					
NEW YORK		14 741						<i>1 21</i> 1 41					1 74	оло С		10 21 10 42		Somerville													28 L928					
		_	042				12.41									_	1 13																			
HOBOKEN	63	57		935		11 35		1 37		3 35	5	35	7 36)	9 37			RARITAN	84	13 9	43 104	5 114	3 1243	143	243	343	443	543 b	043 /	43 84	943	1043	1143	1243	210	308

FROM

NEW YORK/NEWARK MONDAY – FRIDAY (except Holidays) 🗽 Raritan Valley Line OFF-PEAK ROUNDTRIP FARES ARE NOT VALID LAST TRAIN 5455 5457 5401 5403 5505 945 1041 1142 1242 141 10 05 11 00 12 01 12 59 1 942 1037 1137 123 10 04 10 59 11 59 12 52 1 1011 1107 1207 105 205 10 20 11 16 12 16 1 14 1023 1119 1219 117 10 28 11 24 12 24 1 22 2 1030 1034 1127 1227 127 2 1038 1131 1231 131 2 1041 1134 1234 134 2 1043 1137 1237 136 2 1049 1143 1243 142 24 1054 1148 1248 147 L10 56 L11 50 L12 50 L1 50 24 L11 01 L11 55 L12 55 L1 54 L2 5 1109 1203 106 205 30

Does Not Run Aug 31 Only Aug 31

Only Aug 31

Only Aug 31

Only Fridays and July 3

NEW YORK/HOBOKEN/NEWARK SATURDAY/SUNDAY/HOLIDAYS with late night service

Only Saturdays, also Sept 2

CONNECTING Weekday Service to Hoboken/Waterfront

TO HOBOKEN/ MONDAY - FRIDAY

	TRAINS	Newark Penn Sta.	HOBOKEN	
	2348	5 55 AM	622 A M	
s	2300	644 AM	7 05 A M	s
PEAK HOURS	2302	7 05 A M	7 28 AM	PEAK HOURS
Ħ	2304	7 46 AM	806 A M	Ŧ
EAK	2306	8 21 AM	8 51 AM	EAK
۵	2308	8 51 AM	9 16 A M	•
	2310	10 15 AM	10 44 AM	
	2312	404 PM	4 31 PM	

FROM HOBOKEN/ MONDAY - FRIDAY

	TRAINS	HOBOKEN	Newark Penn Sta.
	2301	8 30 AM	8 53 AM
	2303	2 13 PM	2 35 PM
s	2305	4 20 PM	4 42 PM
۶I	2307	4 48 PM	5 09 PM
ΞI	2309	5 13 PM	5 32 PM
PEAK HOURS	2311	546 PM	6 09 PM
•	2313	6 19 PM	6 38 PM

this line has special conditions

Major Holidays Weekend service will run on New Year's

Day, Presidents' Day, Memorial Day, Independence Day,

612 Extra Service Trains marked orange will run only

6 12 Limited Service Trains marked gray will not run

6 17 on specified days. See timetable for actual dates.

17 on specified days. See timetable for actual dates.

Check the Fine Print

Labor Day, Thanksgiving and Christmas.

SPECIAL CONDITIONS

HOLIDAYS

Glance and Go

For quick scanning, all major terminals and rail line end station names are in CAPS. Terminal times are Bold.


HIGH BRIDGE	5 31
Union	5 21
NEWARK PENN STATION	5 41
NEWARK PENN STATION	6 21
NEW YORK	6 31/

Intermediate stations where a connection can be made are shown in Italics.

NEWARK PENN STATION 521

Connecting to another transit service such as the PATH? Those services are marked in Color and are indented under the station where you will need to detrain.

NEWARK PENN STATION	5 41	
via PATH 🖶	5 47	
arrive World Trade Ctr.	6 01	



Searching for Holiday Getaway Trains? Look for the times in the orange bars. The arrow at the bottom indicates the dates these trains will run.

What does that **L** mean? Trains may leave early at those times, so please be alert!

6 22 6 32 May 27 July 1

Find NJ TRANSIT announcements and latest happenings in Take Note. Emergency phone

numbers are easy to

access in the same panel.

note Important Changes

> Contact Us we're here to he

take

800 772 2222 800 242 0236 973 491 879

L6 12 L Train may leave ahead of schedule. CONNECTIONS

• **Q** Please note that PATH schedules vary on Saturday and Sunday. For complete times, check online at www.pathrail.com.

HOB Direct service between Hoboken and Newark.